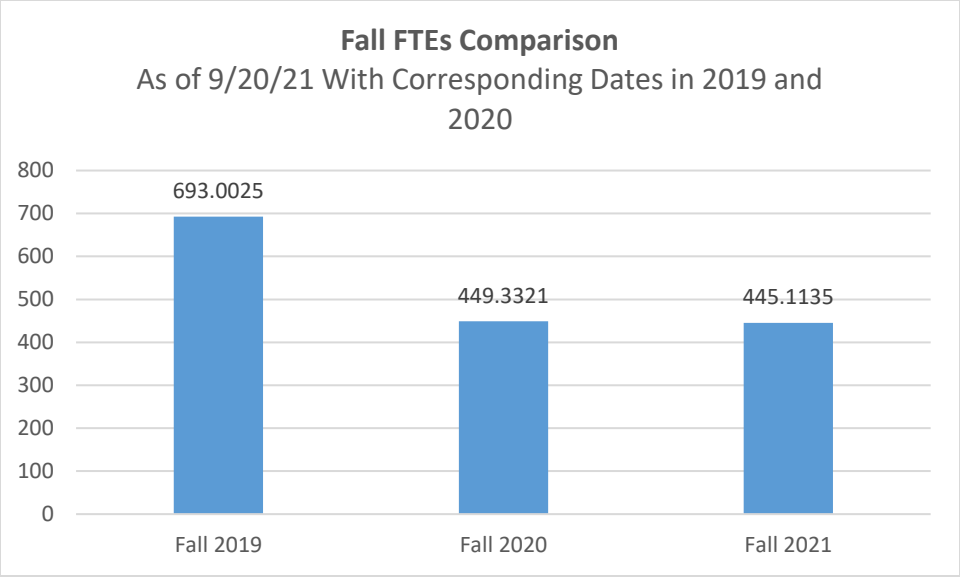
Fall FTEs Comparison
As of 9/20/21 With Corresponding Dates in 2019 and 2020
800
700
600
500
400
300
200
100
0
693.0025
449.3321
445.1135
Fall 2019
Fall 2020
Fall 2021

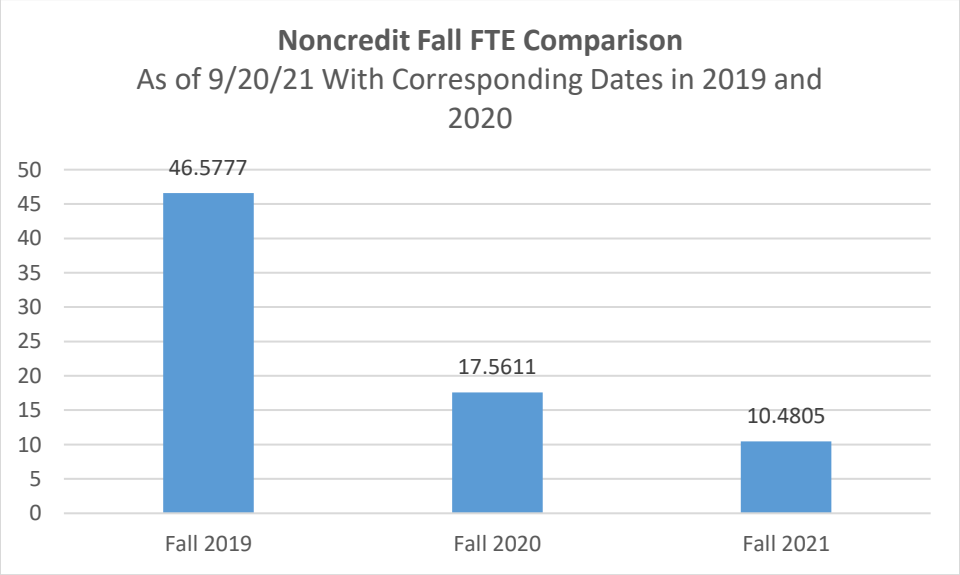
Noncredit Fall FTE Comparison
As of 9/20/21 With Corresponding Dates in 2019 and 2020
50
45
40
35
30
25
20
15
10
5
0
46.5777
17.5611
10.4805
Fall 2019
Fall 2020
Fall 2021

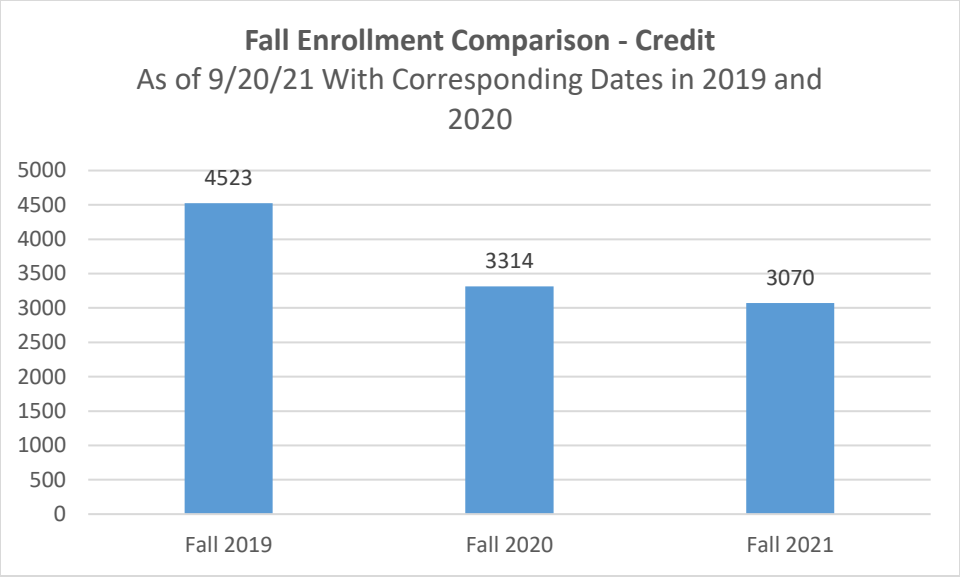
Fall Enrollment Comparison - Credit
As of 9/20/21 With Corresponding Dates in 2019 and 2020
5000
4500
4000
3500
3000
2500
2000
1500
1000
500
0
4523
3314
3070
Fall 2019
Fall 2020
Fall 2021

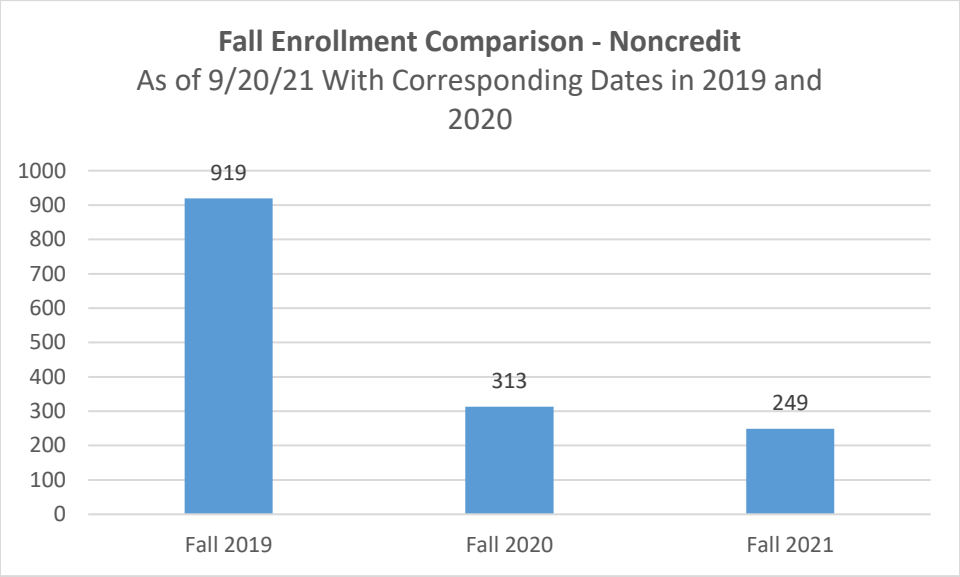
Fall Enrollment Comparison - Noncredit
As of 9/20/21 With Corresponding Dates in 2019 and 2020
1000
900
800
700
600
500
400
300
200
100
0
919
313
249
Fall 2019
Fall 2020
Fall 2021