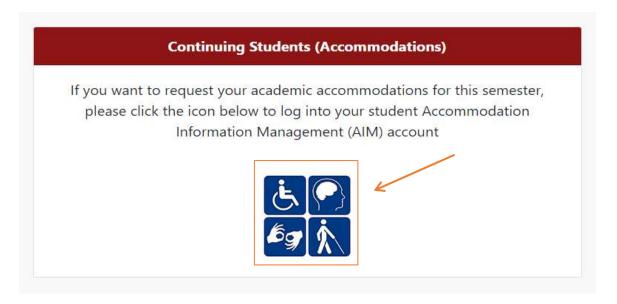
How to Sign E-forms in AIMS

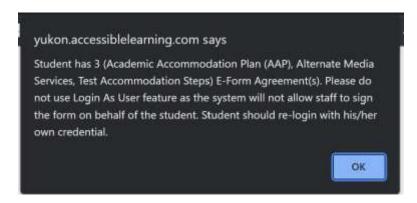
- Start by going to Student Access Service page on the College of the Siskiyous Website or Click on this link: SAS Website Page.
- 2. Scroll down and click on the Blue Icon in the Continuing Student (Accommodations) section.



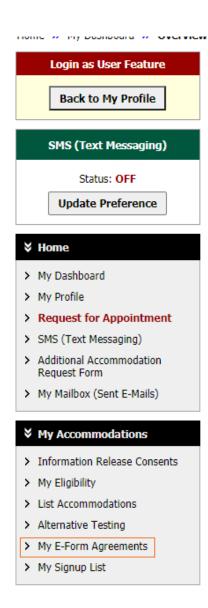
3. Log into AIMs using your College of the Siskiyous email.

E-Forms

4. Once in AIMs make sure to sign any E-forms that have populated the page. You will get a notification of any E-forms needing to be signed upon entering your account.



- 5. To sign any E-forms click on the E-form needing to be signed.
- 6. It will redirect you to a new page with the information regarding the E-form Agreement.
 On the bottom of the page will be a button that states "". Click the button to sign the E-form agreement.
- 7. A new page will appear with confirmation that your E-Form has been signed. If you would like to look over these E-Forms again or would like to double check that you signed them, click on the "My E-Form Agreements" tab in the "My Accommodations" box.



8. This will take you to a new page to show previously signed E-forms. This is how you will know if the signed E-form was received by Student Access Services (SAS). You can click on the "View" button to look over the E-Form again if you would like. If you do not see the e-form signed in this location start the process over from the beginning.

MY E-FORM AGREEMENTS

PREVIOUSLY SIGNED

Important Note: The following list includes all forms that were signed previously. Please let us know if you have any questions regarding this feature.

Student Access Services

College of the Siskiyous 800 College Avenue Weed, California 96094 Phone: (530) 938-5297 (Voice) Email: sas@siskiyous.edu

Number of Records Found: 2

Showing Records: 1 - 2

Show Limit: 100 v per Page Update

Form Title	Date Signed	View
Academic Accommodation Plan (AAP)	08/25/2021 at 02:30:30 PM	View
Student Responsibilities Agreement	08/25/2021 at 02:30:30 PM	View